



Working Height: 20m



Cage Capacity: 2 or SWL



GVW: 3,500kgs



Maximum Outreach: 10.7m



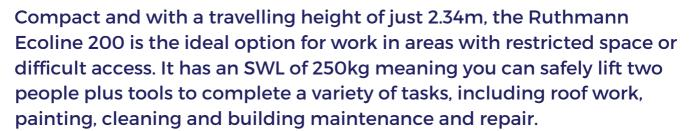
Safe Working Load: 250kgs

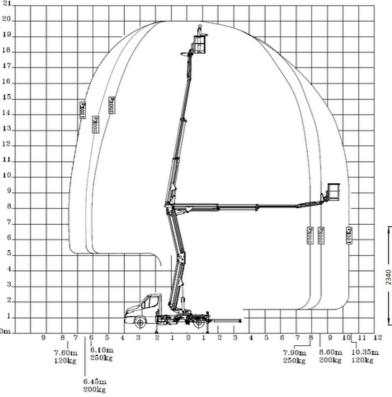


IPAF Category 1b

Our Ruthmann Ecoline truck mounted platforms have a working height of 20m, horizontal outreach of 10.7m and a SWL of 250kgs in the platform. With an articulated boom and movable jib, the Ruthmann Ecoline 200 easily manoeuvres over obstacles to get you exactly where you need to be to complete your work safely and efficiently.

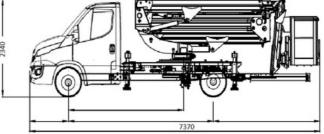






MAIN FEATURES & BENEFITS

- 3500kgs can be driven on a standard licence.
- Compact ideal for work in areas with restricted access.
- Excellent 10.7m outreach to get you over obstacles.
- Flat bottom cage with 250kgs safe working load easy access for roofing work.
- Versatile Articulated boom and movable jib provide easy access for a wide range of tasks.



Max Working Height: 20m Max Horizontal Outreach: 10.7m

Max Cage Floor Height: 18m Max Safe Working Load: 250kg

Max Persons in Cage: 2

Max GVW: 3,500kg

Cage Dimensions: 1.3 X 0.7 x 1.1m
Travelling Machine Length: 7.37m
Travelling Max Height: 2.34m
Travelling Machine Width: 2.2m
Working Machine Width: 3.32m

IPAF Category: 1b









NEWCASTLE: 0191 236 7120