



Working Height: 11.8m



GVW: 2,693kgs



Cage Capacity: 1 outdoors



Lift Capacity: 350kgs



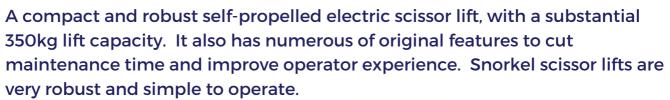
Cage Capacity: 2 indoors

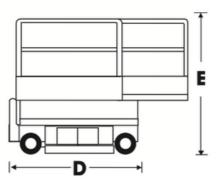


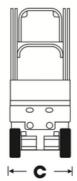
IPAF Category 3A

The S4732E electric scissor lift is built to withstand the toughest working conditions for construction and maintenance work and is one of our highest scissor lifts for hire with an impressive 11.8m working height. Battery powered, offering quiet electric operation, it is suitable for both indoor and outdoor applications.

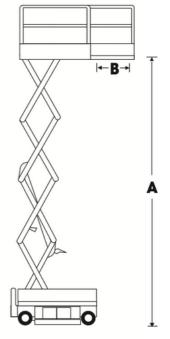








DIMENSIONS	\$4732E
Max. working height	11.8m
Max. platform height (A)	9.8m
Platform size (stowed)	1.09m x 2.14m
Platform size (extended)	1.09m x 3.36m
Extension deck length (B)	1.21m
Overall length (with step) (D)	2.3m
Overall length (without step)	2.26m
Overall width (C)	1.19m
Stowed height (E)	2.39m
Min. height (guardrails folded)	1.94m
Ground clearance (stowed)	66mm
Ground clearance (elevated)	19mm



Non-marking tyres: Yes | Power: Battery | Terrain: Solid/flat







